

# **LED WALL PACK SERIES**

WP - 90 Watts

## **Performance Overview:**

Wattage: 90 Watts

Lumen Output: Up to 11,200 Lumens Efficacy (Im/W): Up to 124 Lumens

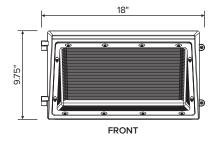
Kelvin: 4000K, 5000K

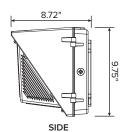
CRI: >80



Project: Date:
Catalog #:
Notes:







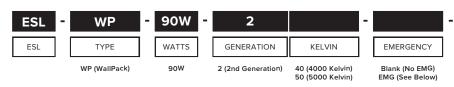








## **Ordering Guide:**



Options & Accessories					
ESL-WP-PC (Photocell for 30W-135W Wall Packs)					
ESL-4OCC-LDD (Occupancy Sensor, 0-10v Dimming, 8'-20' Mounting)					
ESL-REM-100 (Remote control to field program 4OCC Sensor)					
ESL-EMG-2DC-9W (External Emergency Backup)					

ITEM#	WATTS	LUMEN OUTPUT	EFFICACY (lm/W)	KELVIN	DLC QPL CODE
ESL-WP-90W-240	90W	10,928	124	4000K	PQGD2SSE
ESL-WP-90W-250	90W	11,200	124	5000K	PP9P3X7M

www.eslvision.com



## **LED WALL PACK** SERIES

WP - 90 Watts

#### **Product Specifications:**

#### Optical:

- Precision Engineered Optical Lens
- Consistent Uniformity
- Impact Resistant
- UV Proection

#### Construction:

- Die Cast Aluminum Housing
- High Performance Heat Sink
- Weathertight LED Driver Housing
- Contious Gasket Seal
- LEDs Mounted to and Protected by Aluminum Housing with Easy Driver Access Hinged Door
- (3) 1/2" Threaded Conduit Holes

#### **Electrical:**

Wattage: 90 Watts

Power Factor: @120V: 0.91 / @277V: 0.9

Input Voltage: 120-277 VAC

Input Current @ 120V: 0.75 Amps Input Current @ 277V: 0.325 Amps

Total Harmonic Distortion (THD):

THD @ 120V: 15% THD @ 277V:15%

Operating Temperature: -40°F to 104°F (-40°C to 40°C)

Lifespan: 50K Hours Weight: 12 Lbs

## **Options & Accessories:**



#### **ESL-4OCC-LDD**

Sensor Type: Microwave

Sensitivity Adjustment: 20% / 50% / 75% / 100%

Dimming Control Output: 0-10V

Detection Radius/angle: Max. 26ft/360°

Detection Area (square footage): 2123ft<sup>2</sup>@20ft/360°

Mounting Height: 20ft Max Remote Range: 50ft

Programming: Via Dip Switch For more information please see the ESL-4OCC-LDD cut sheet



#### ESL-EMG-2DC-9W

Output Power: 9 Watts

Rated Voltage: 100-277 VAC, 50-60Hz Emergency Operation: ≥90 Minutes

Charging Time: 24 Hours 2-Wire Illumination Test Switch

High Temperature, Knickel-Cadium Battery

**RoHS Compliant** 

UL 924, CSA C.22.2 No. 141-15, CEC Title 20

For more information please see the ESL-4OCC-LDD cut sheet



PAGE 2 OF 2

ESL-REM-100



**ESL-WP-PC** 

www.eslvision.com