

# LINEAR HIGH BAY PENDANT MOUNT

ESL-LHB4-PM-01

Page 1 of 1

### **Product Features:**

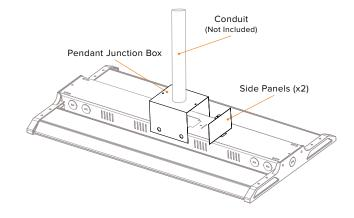
• Secure mount kit for your Linear High Bays

Project: Date:
Catalog #:

Notes:

## **Ordering Guide:**





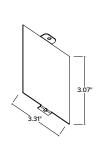
### **Catalog Data:**

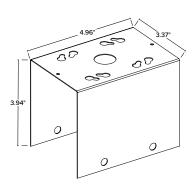
ITEM#	DESCRIPTION	DIMENSIONS
ESL-LHB4-PM-01	Pendant Mount for LHB4	3.94" x 4.96" x 3.37"

#### **Dimensions:**

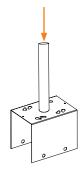
## **LHB Pendant Mount Junction Box**

ESL-LHB4-PM-1

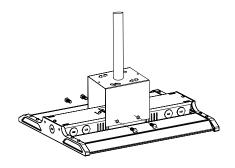




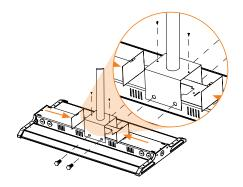
### **Installation Guide:**



Mount bracket to 1/2" NPS thread conduit, feed wires through conduit.



 $2^{\text{Mount fixture to junction box bracket with the}} \\ \text{supplied bolts (x4), connect wires to fixture.}$ 



3Put wires back into junction box, install side panels with supplied screws (x2).

